LEBANON BOROUGH



BOARD OF EDUCATION

2022-2023 SCHOOL YEAR BUDGET



BOARD OF EDUCATION

- DANIEL ELWELL—PRESIDENT
- JACKIE CARRUTHERS VICE PRESIDENT
- DAVID ABELES
- DANIELLE NUGENT
- BENEDICT VALLIERE

















MISSION:

LEBANON BOROUGH SCHOOL DISTRICT IS COMMITTED TO FACILITATE THE DEVELOPMENT OF EACH CHILD TO HIS OR HER GREATEST POTENTIAL. RECOGNIZING INDIVIDUAL DIFFERENCES AMONG PUPILS AND ENCOURAGING ACHIEVEMENT IS A CORNERSTONE OF THE SCHOOL DISTRICT. ADDRESSING NOT ONLY BASIC SKILLS THAT STUDENTS NEED, BUT REQUIRING THEM TO THINK INDEPENDENTLY AND CRITICALLY IS AN ESSENTIAL PURPOSE OF THE SCHOOL DISTRICT. THE LEBANON BOROUGH SCHOOL DISTRICT EMPHASIZES THE ENHANCEMENT OF STUDENT LEARNING WITH THE DELIVERY OF INSTRUCTION THROUGH CURRICULUM AND PROGRAMS THAT ALIGN WITH THE NEW JERSEY STUDENT LEARNING STANDARDS AND REFLECTS THE TEN NEW JERSEY PROFESSIONAL STANDARDS FOR TEACHERS. THE LEBANON BOROUGH SCHOOL STRIVES TO PROVIDE EACH CHILD WITH THE ABILITY AND TOOLS TO ACHIEVE EXCELLENCE.

- STUDENT POTENTIAL
- INDIVIDUAL DIFFERENCES
- ACHIEVEMENT
- INDEPENDENT AND CRITICAL THINKING
- NJ STUDENT LEARNING STANDARDS
- NJ PROFESSIONAL STANDARDS FOR TEACHERS
- ABILITY AND TOOLS FOR EXCELLENCE



UDGET TIMELINE

CARCH 15, 2022 – TENTATIVE BUDGET PROPOSED TO DARD

ARCH 25, 2022 – TENTATIVE BUDGET TO COUNTY OFFICE

PRIL 19,2022 – PUBLISH USER FRIENDLY BUDGET

AY 5, 2022 – PUBLIC HEARING ON THE BUDGET



DGET GOALS

EHRANON BOROUGH SCHOOL

RATEGIC PLANNING

3 OR 5 YEAR

ECIAL AREAS CURRICULA

NEW MATERIALS

JRRICULUM WRITING

- HEALTH/PE
- ART
- SPANISH
- SOCIAL STUDIES











DGET GOALS

PROFESSIONAL DEVELOPMENT FOR STAFF

- ASSESSMENT/DATA (AMPLIFY)
 - TECHNOLOGY/EXPANSION OF STUDENT INFORMATION SYSTEM
 - SOCIAL STUDIES
- SOCIAL EMOTIONAL LEARNING

MAINTAINING A HIGH QUALITY EDUCATION FOR OUR STUDENTS

- CLASS SIZE
- MATERIALS
- REMEDIATION AND ACCELERATION
- MATH BASIC SKILLS
- SUPPLEMENTARY OFFERINGS AND MATERIALS FOR STUDENT SUPPORT



DGET GOALS

RETAIN SPECIAL EDUCATION IN-HOUSE TO CONTROL COSTS

REVIEW OUT OF DISTRICT SPECIAL EDUCATION
PROVIDERS TO IDENTIFY COST EFFECTIVE OPTIONS THAT
MEET STUDENT NEEDS

PROTECTING OUR SCHOOL BUILDING IN AREAS OF MAINTENANCE AND SAFETY

- UPDATE HVAC IN LIBRARY/PRESCHOOL
- UPDATE CAMERAS
- GENERAL MAINTENANCE, UPDATES, AND REPAIRS

STUDENT INFORMATION SYSTEM

REALTIME (EVALUATION MODULE)





ISTRUCTIONAL PROGRAMS

VIEW TO MATH

STERY SCIENCE

FO SOCIAL STUDIES

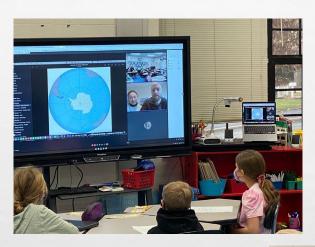
ESCHOOL – CREATIVE CURRICULUM

T – STANDARDS BASED

ISIC – STANDARDS BASED

YSICAL / HEALTH EDUCATION — STANDARDS BASED

ANISH – STANDARDS BASED







ARGETED SAVINGS

UTSOURCING SUPPORT POSITIONS TO ESC:

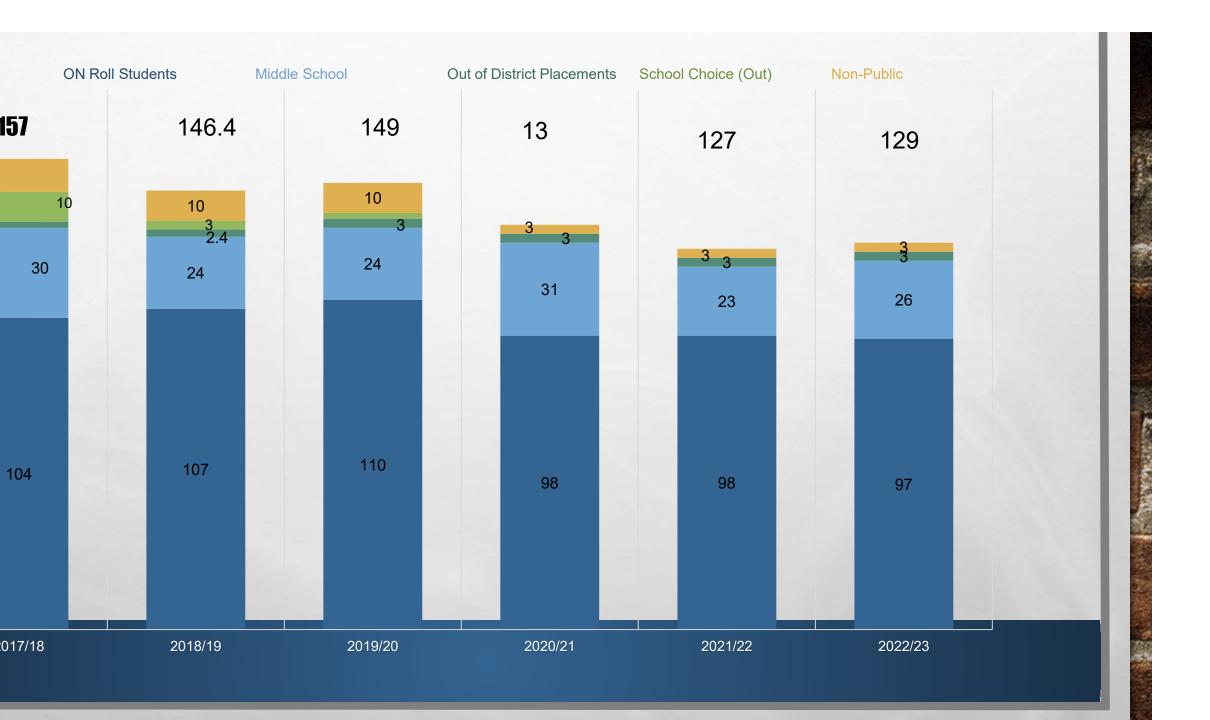
- CLERICAL SUPPORT
- CHILD STUDY TEAM RELATED SERVICES
- HOME INSTRUCTION

ND/RECEIVE AGREEMENT WITH CLINTON PUBLIC:


REDUCED PER STUDENT COST (GRADES 7 & 8)

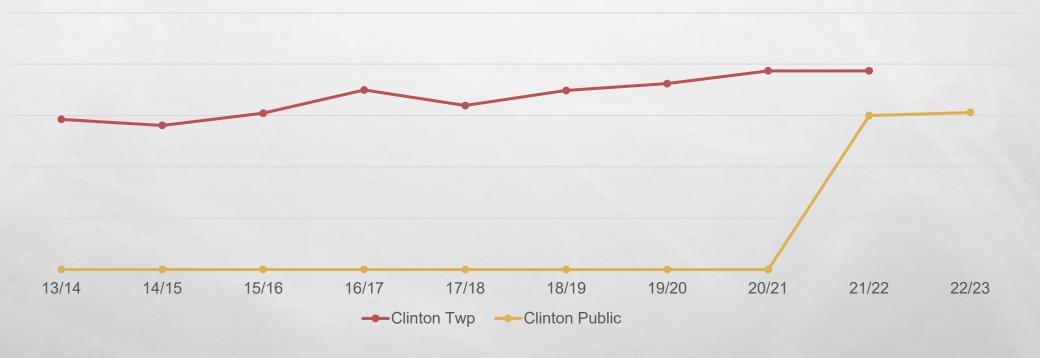






END RECEIVE TUITION PER STUDENT









EVENUE AND EXPENDITURES

2-2023



STATE AID FUNDING

enue Source	2021/2022	2022/2023	\$ Change	% Change
Aid:	\$202,490	\$148,963	\$ - 53,527	-26.43%
ol Choice	\$54,180	\$ 436	\$ -53,744	-99.2%
portation	\$24,207	\$ 24,395	\$188	.78%
al Education	\$112,305	\$ 112,305	\$ 0	0%
rity	\$ 11,798	\$ 11,827	\$ 29	.25%

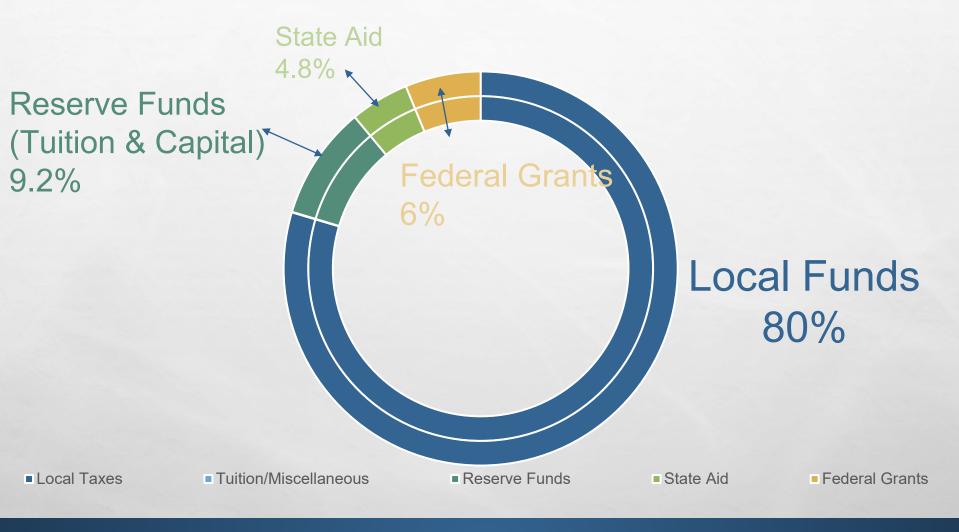
DCAL REVENUES

rce	2021/2022	2022/2023	\$ Change
cal Tax Levy:	\$ 2,885,521	\$ 2,885,521	\$ 0
tion Reserve	\$ 46,600	\$100,000	\$ 53,400
ent Paid Tuition	\$ 15,000	\$15,000	\$ 0
cellaneous Rev.	\$ 500	\$ 500	\$ 0
ital Reserve	\$ 0	\$211,000	\$211,000

LOCAL TAX LEVY HISTORY 2018-2023

Tax Levy	Increase (Decrease)	% increase (decrease)
2,254,833	52,056	2.0%
2,707,930	53,097	2.0%
2,828,942	121,012	4.5%
2,885,521	56,579	2.0%
2,885,521	0	0.0%
2,885,521	0	0.0%
	2,254,833 2,707,930 2,828,942 2,885,521	2,254,833 52,056 2,707,930 53,097 2,828,942 121,012 2,885,521 56,579 2,885,521 0

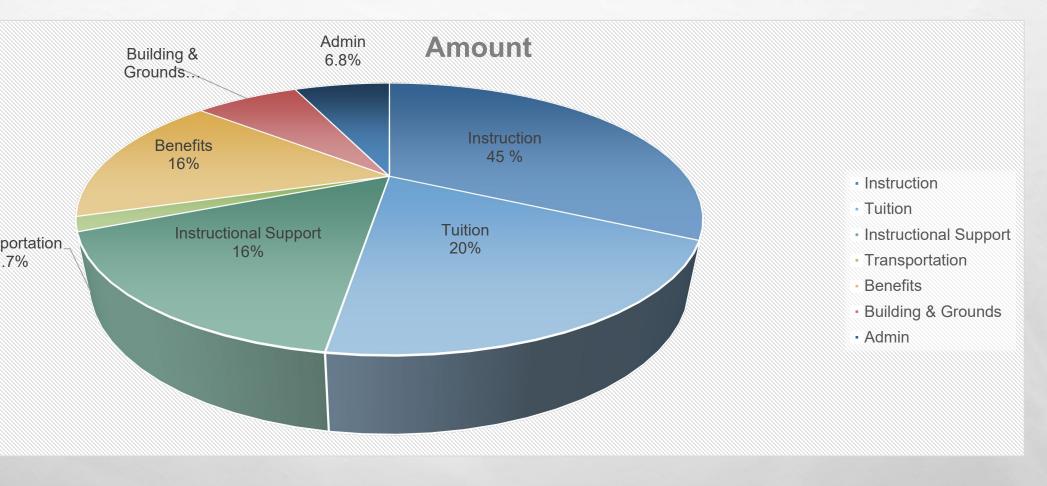
2022/23 REVENUE

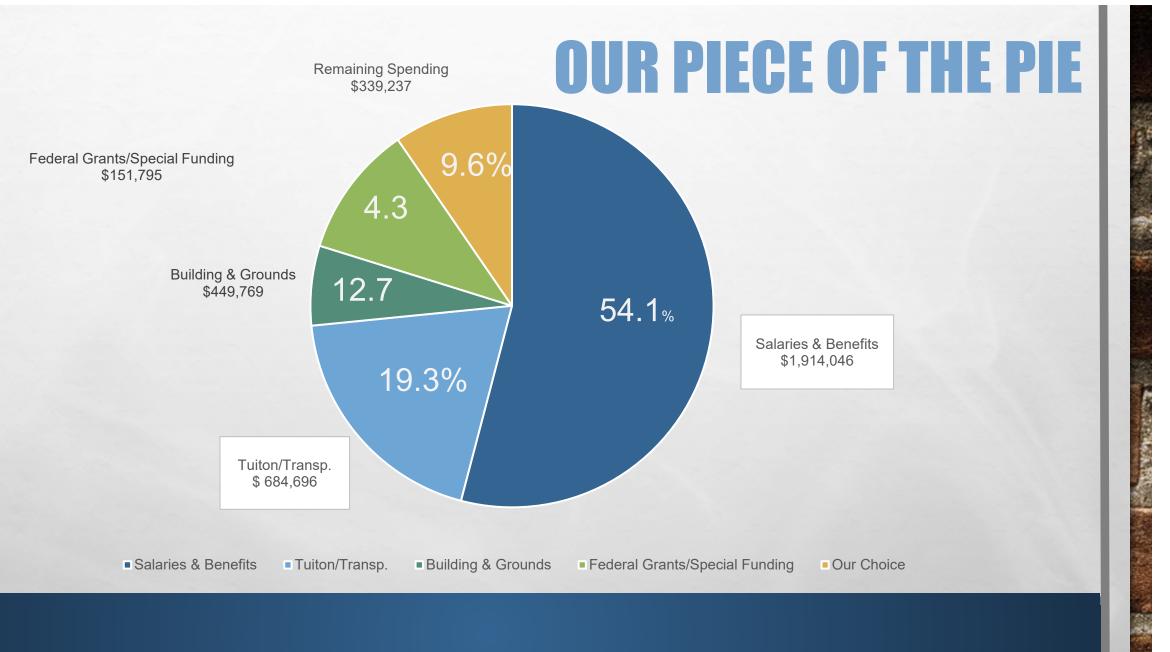


WHERE DOES THE MONEY GO?

\$ Amount	% of Budget
\$ 759,561	24%
\$ 266,531	8.5%
\$ 505,916	16%
\$ 125,280	4%
\$ 510,089	16%
\$211,439	6.8%
\$226,269	7%
\$ 53,500	1.7%
\$ 505,651	16%
\$ 3,164,236	
	\$ 759,561 \$ 266,531 \$ 505,916 \$ 125,280 \$ 510,089 \$ 211,439 \$ 226,269 \$ 53,500 \$ 505,651

OVERALL SPENDING





LIMITED/NO FLEXIBILITY FOR MOST COSTS

Category	Total Amount	% of Budget
Salaries & Benefits (Includes Special Projects)	\$ 1,914,046	54.1%
Tuition to other LEAs & Transportation	\$ 694,696	19.3%
Building & Grounds (Includes capital project)	\$ 449,769	6.4%
Special Revenues (Federal Grants)	\$151,795	10.6%
Remaining Spending	\$ 339,237	9.6%

TAX IMPACT

Year	Borough Valuation	Tax Rate (per \$100)	Tax Amount on avg. home price of \$400,000	Increase in tax rate
/18	\$ 278,671,997	\$ 0.97	\$ 3,880	\$ 0.010
/19	\$ 277,439,222	\$ 0.987	\$ 3,948	\$ 0.017
/20	\$ 274,331,903	\$ 1.036	\$ 4,144	\$ 0.060
/21	\$ 284,127,095	\$1.031	\$4,124	-\$ 0.005
/22	\$ 285,053,469	\$1.0123	\$4,049	-\$ 0.0187
/23	\$287,604,232	\$1.0033	\$4,013	-0.0089



TAX RATE COMPARISON

OUR TAX RATE COMPARED TO RATES OF OTHER DISTRICTS

School District	Tax Rate	
Lebanon Borough	\$ 1.0033	
Tewksbury	\$ 1.047	
Union	\$ 1.089	
Clinton Township	\$ 1.131	
Lebanon Township	\$ 1.138	
Franklin Township	\$ 1.163	
Clinton-Glen Gardner	\$ 1.317	
Bethlehem	\$ 1.341	
Califon	\$ 1.607	
Hampton	\$ 1.683	
High Bridge	\$ 1.828	

UESTIONS?

BUDGET QUESTIONS
MAY BE SENT TO

MR. BRUCE ARCURIO

908-236-2448

BARCURIO@LEBANONSCHOOL.ORG

